
# SL-SWCS POSTER SESSION

Surname1 N1., Surname2 N2., - University {Author1, Author2}@ac.lk



## Objective


The workshop provides a stimulating opportunity for young research students across the country to involve in discussions with some top researchers from local or abroad universities. Participants will also have the possibility to present the results of their research and to interact with their scientific peers, in a friendly and constructive environment that would possibly lead to future collaborations.

## Call

Final year undergraduate, MSc, MPhil and doctoral research students studying in Sri Lanka are invited to submit high-quality posters of which the main author is a student. Posters detailing work in progress will also be accepted. Submitted posters will be refereed on their originality, presentation, empirical results, and quality of evaluation. All posters will be reviewed and selected by an international and local pool of reviewers for either oral or poster presentation.

# Prize

Prizes will be awarded to the best poster presentation and best poster to students attending the school. The decision will be made by the Invited Speakers and Committee at the time of the workshop, taking into account candidates'cv, poster and oral presentation. All students attending the school will be provided with attendance certificate.



### Abstract

Each poster should contain an abstract of max 500 characters. The abstract on the poster should exactly match the text that is submitted electronically.

#### Title

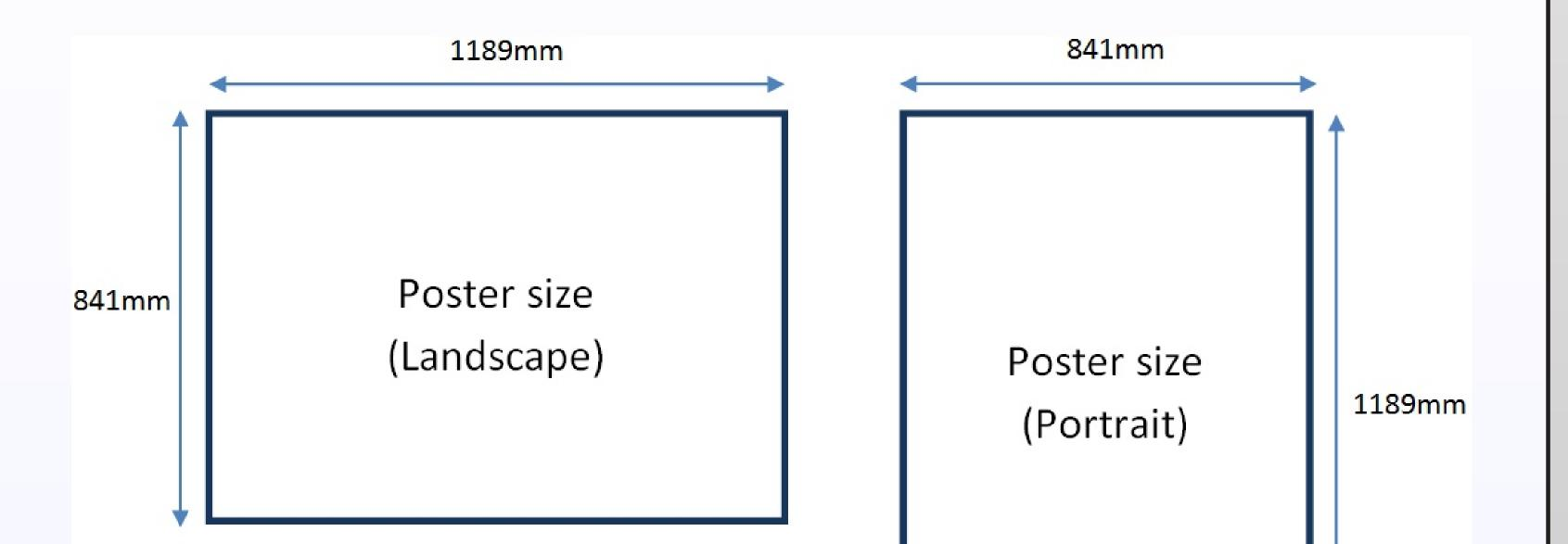
The paper title should be in ALL CAPITALS. The title must be representable in the Unicode character set.



The authors' names must meet the following format: "Surname1 N1., Surname2 N2., Surname3 N3., ..." etc.

# Poster

The poster should be written in English and should be sent (Poster Submission) in a printable pdf format. For your poster, a board will be provided which measures  $841 \times 1189$  mm either portrait or landscape.



## Headerboxes

A poster is made of *headerboxes* in columns. You will find a brief explanation about how to set up a custom layout inside the LATEX source of this poster.

## References

- [1] N1., Surname1, N2., Surname2, Paper' s Title, in *Conference/Journal*, Year
- [2] http://www.jfn.ac.lk/compsc/ studentworkshop

You need to print and bring with you the poster to the workshop. Push tacks or velcro adhesive will be provided at the workshop to mount your poster to the board. Submission not satisfying the guidelines will be rejected.

# Acknowledgements

Thanks to everyone who support this one-day workshop!